

LYA14..

INTELLIGAS[®]

Gas leak detectors

for residential and similar use

In conformity with Standard EN50194

SIEMENS

Electronic gas leak detectors with one threshold for residential use. 230VAC power supply, SPDT relay output suitable for 230VAC solenoid valve or other signalling or activating devices.

Use

The LYA14.. detectors have been engineered to provide both optical and acoustical alarm and activate a solenoid valve for shutting off the gas flow (or other auxiliary devices) in presence of dangerous concentration of:

- methane (CH4)
 - LPG

Operation

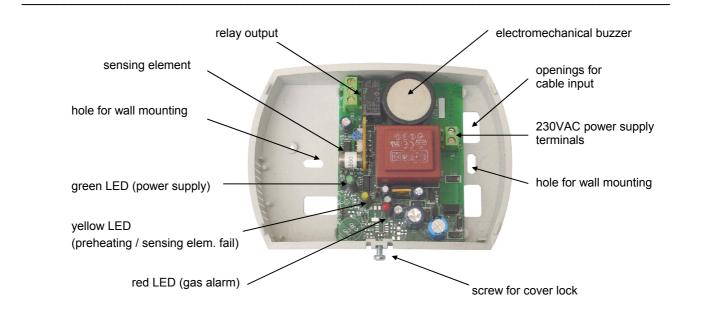
When the detector is supplied with 230VAC, it runs a preheating phase that lasts about 60s. During this period the detector is inactive. After the preheating phase the detector enters in normal operating condition. In case of a gas leak, when the gas concentration in the air exceeds the preset threshold, the detector signals the alarm condition lighting on the red LED, activates the buzzer and energises the internal relay for closing the manual reset solenoid valve in order to cut the flow of gas. When the cause of alarm has been removed, the detector returns to normal operation. To re-establish the normal gas supply condition it is necessary to open manually the solenoid valve acting on its appropriate reset device.

Available	Description :	<u>Type</u> :
models	Methane gas (CH4) detector	LYA14.G
	LPG detector	LYA14.P

Functional table	Outputs Detector	GREEN LED	YELLOW LED	RED LED	RELAY	BUZZER
	OFF (no power supply)	OFF	OFF	OFF	OFF	OFF
	Preheating (60s)	ON	ON	OFF	OFF	OFF
	Normal operation	ON	OFF	OFF	OFF	OFF
	Gas alarm	ON	OFF	ON	ON	ON
	Sensing element fault	ON	ON	OFF	OFF	OFF

ON = lit / activated

OFF = off / deactivated



Features	The LYA14 detectors consist of two parts: an ABS self-extinguishing housing with a removable cover and a part containing the electronic circuit, terminals and sensing element. There are three LEDs on the cover: green, yellow and red for indicating normal operation, preheating/sensor failure and gas alarm, respectively. The detectors are factory-calibrated to assure intervention at gas concentrations below the dangerous limit.
Installation recommendations	The installer must respect the existing standards concerning the electrical connections. The detector must be directly connected to the mains (without any switches) and be permanently powered on. The detectors must be replaced after 5 years from the date of installation.
Ordering	Indicate the complete item code of the detector (see also "AVAILABLE MODELS"). LYA14.G LYA14.P
Commissioning	Read carefully the instructions provided with the detector. Keep it in a safe place for future use. Respect all the existing regulations concerning the installation of electrical equipment.

Environmental compatibility and disposal

and disposal

This product was developed and manufactured using materials and processes which take full account of environmental issues and which comply with our environmental standards. Please note the following for disposal at the end of the product life, or in the event of its replacement:



- For disposal, this product is defined as waste from electrical and electronic equipment ("electronic waste"); do not dispose of it as household waste. <u>This applies particularly to the PCB assembly</u>.
- Always use the most environmentally compatible method of disposal, in line with the state-of-the-art technology in environmental protection, recycling, and waste management..

Observe all local and applicable laws.

- Always aim for maximum re-use of the basic materials at minimum environmental stress. Observe any notes on materials and disposal that may be attached to individual components.
- Use local depots and waste management companies, or refer to your supplier or manufacturer to return used products or to obtain further information on environmental compatibility and waste disposal.

Packaging

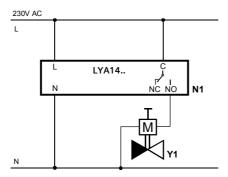
The LYA14.. is delivered in re-usable packaging. Please retain the packaging for later use or in case you need to return the product to the manufacturer.

Technical data	Power supply	230VAC +10/-15%
	Frequency	50/60 Hz
	Consumption	4 VA
	Output signal	SPDT relay 250V 5(3)A
	Type of solenoid valve	N.O. type EE-AC (230VAC) or
	(see data sheet n° 7684)	N.C. type ED-AC (230VAC)
	Alarm threshold	
	LYA14.G	9 % LEL of methane (*)
	LYA14.P	9 % LEL di LPG (*)
	Lifetime (average)	5 years from installation date
	Max surface covered	about 40 m ² (indicative)
	Optical signals	green LED (power supply on)
		yellow LED (preheating / sensor failure)
		red LED (gas alarm)
	Acoustic signal	electromechanical buzzer 85dB at 1m
	Protection degree	IP42 when correctly installed
	Product standard	EN50194
	CE - conformity	
	Electromagnetic compatibility EMC	89/336/EEC - EN50270
	Low voltage directive LVD	73/23/EEC – EN60335-1
	Admissible room temperature	0+40 °C
	Admissible room humidity	30 90% U.R. without condensation
	Dimensions	139mm x 98mm x 40mm
	Housing	ABS/PC UL94-V0 self-extinguishing
	(*) LEL= Lower Explosivity Limit	

Connection diagrams

Diagram 1:

LYA14.. detector with 230VAC N.O. solenoid valve type E..EAC

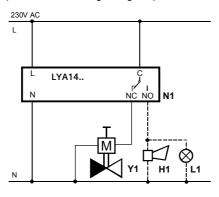


N1 = LYA14..

Y1 = 230VAC N.O. solenoid valve type E..EAC

Diagram 2:

LYA14.. detector with 230VAC N.C. solenoid valve type E..DAC Optional buzzer or signalling lamps.



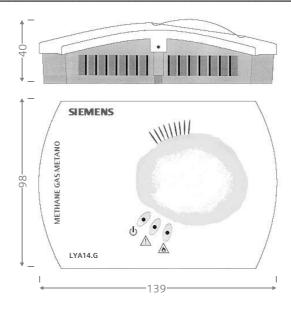
N1 = LYA14

Y1 = 230VAC N.C. solenoid valve type E..DAC

L1 = 230VAC signalling lamp

H1 = 230VAC buzzer

Dimensions



Dimensions in mm

Subject to modification